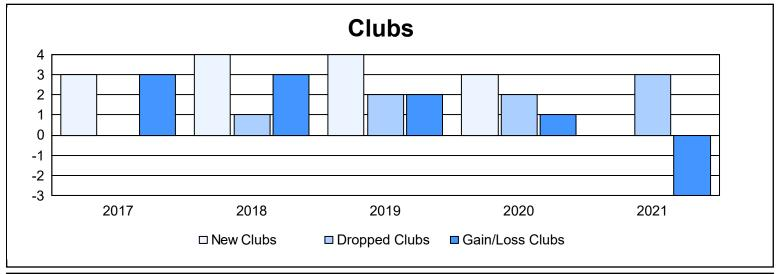
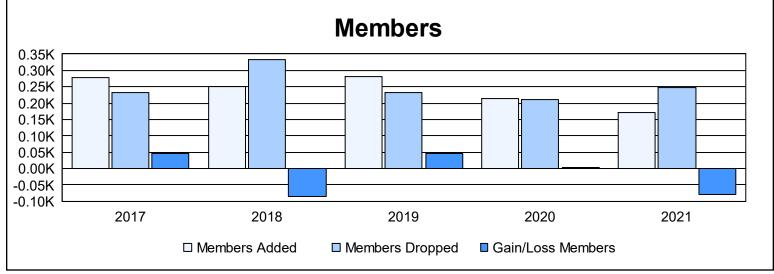
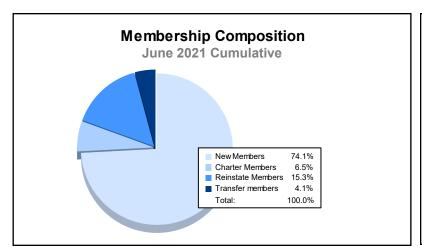
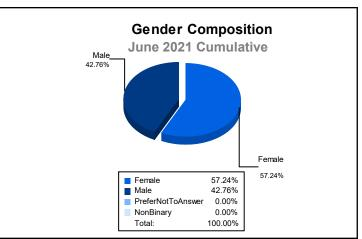
District 118 R As of June 2021 Cumulative

Year	New Clubs	Dropped Clubs	Gain/ Loss Clubs	New Members	Charter Members	Reinstate Members	Transfer Members	Total Member Added	Total Members Dropped	Gain/ Loss Members
2016-2017	3	0	3	175	90	8	6	279	233	46
2017-2018	4	1	3	130	104	7	9	250	334	-84
2018-2019	4	2	2	158	108	4	10	280	233	47
2019-2020	3	2	1	73	108	25	7	213	211	2
2020-2021	0	3	-3	126	11	26	7	170	248	-78
Average	3	2	1	132	84	14	8	238	252	-13









MBR0065 Page 2 of 2 5/10/2022 2:54:13AM